COMPUTING Knowledge Organisers

```
for i in knowledge organiser :
    long_term_memory.append[i]
```

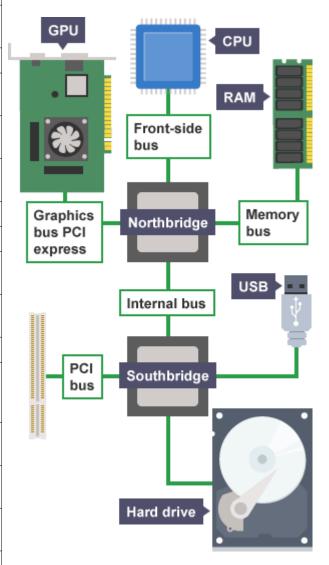


Computing GCSE – 1.1

J27**7**/01 – Systems Architecture a

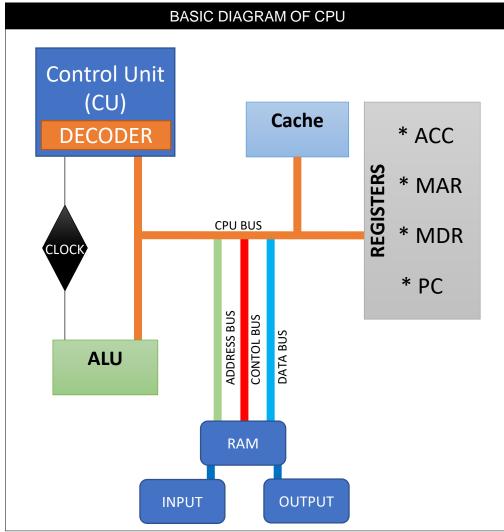
	KEY VOCABULARY
CPU	Central Processing Unit The "brain" of the computer
CU	Control Unit Part of the CPU that manages the functions of all other parts of the CPU
Decoder	Part of the CU which decodes the binary instructions fetched from memory
RAM	Random Access Memory - The main volatile memory into which programs are loaded from the hard drive
MAR	Memory Address Register - Small fast memory used to store the RAM address of the next instruction
MDR	Memory Data Register - Small, fast memory used to store the information collected from the RAM before processing
PC	Program Counter - Keeps track of the current instruction number of the program
Accumulator	Small, fast memory, used to keep track of the data currently being processed
ALU	Arithmetic and Logic Unit - Does the basic mathematics and comparisons during processing
Bus	A physical connection between two elements of a computer system that allows the transfer of data.
Cache	Incredibly fast, but very expensive volatile memory using in the CPU
Bridge (North / South)	Junctions on a motherboard where the bus connections are controlled and routed. Northbridge deals with core functions, whilst the Southbridge deals with the peripherals, input and output devices and Secondary Storage.
von Neumann Architecture	The method used by all modern computers to allow the programming of a machine to be changed depending on the required function.
Fetch / Decode / Execute Cycle	Basis of the von Neumann architecture – the repeated process where instructions are fetched from RAM, decoded into tasks and data, then carried out.
Clock Speed	The number of FDE cycles that a CPU can carry out per second. Measured in Ghz (1 Ghz = 109 cycles per second or 1,000,000,000hz)
Cores	Some processors have multiple CPUs which can work in parallel, sequentially or can multitask. Dual and Quad cores are common in modern PCs

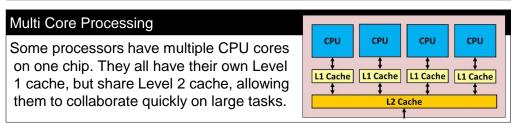
An example of a typical PC's innards.

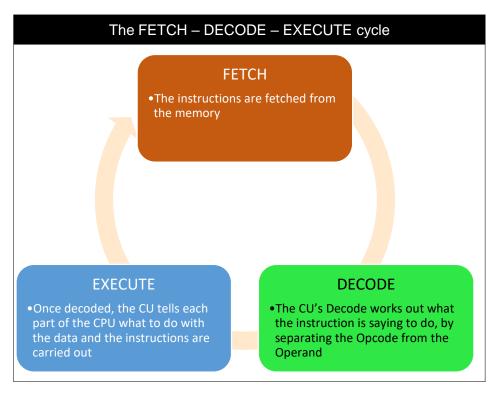


Computing GCSE – 1.1

J277/01 – Systems Architecture b



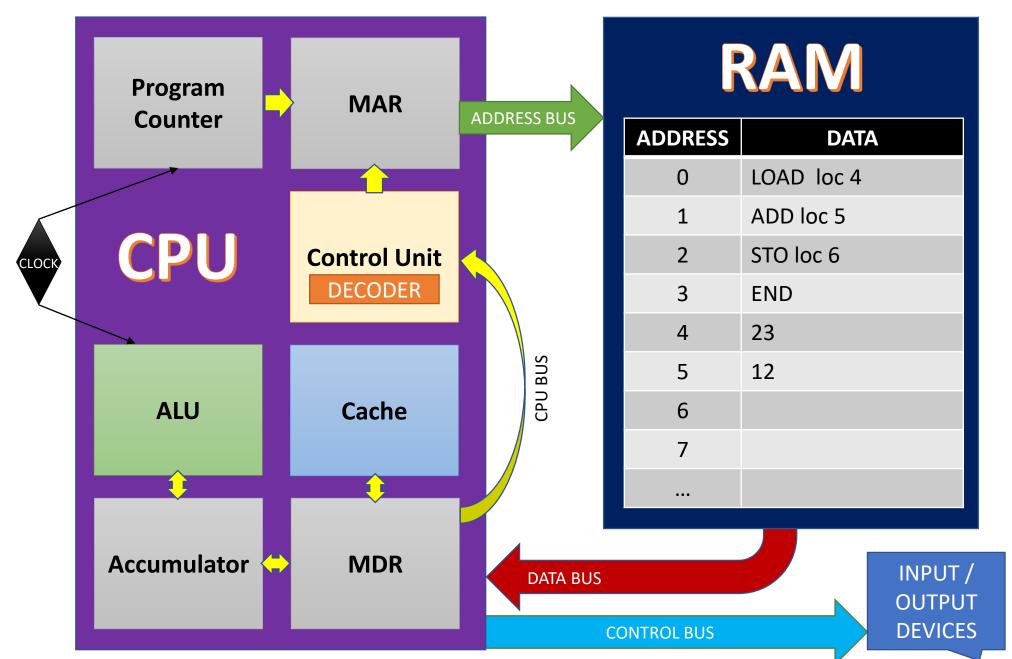




	KEY VOCABULARY				
Machine Code	A program, stored in binary, that the CPU undertakes the FDE cycle on. All programs must be in machine code to work				
Instruction	A single line of machine code, containing the command and data location on which it is to be executed. Stored in binary				
Opcode	The first part of the instruction, is the command				
Operand	The second part of the instruction is the data on which to carry out the command. This may be actual data stored in binary form, or a memory location reference of where to find the data				

Computing GCSE – 1.1

J277/01 – Systems Architecture – CPU and Fetch/Decode/Execute Cycle



Computing GCSE – 1.1

J277/01 - Memory

	KEY VOCABULARY
Volatile	Memory which requires constant electrical charge. If the power is turned off, then the data is lost
Non-volatile	Memory which can retain its data when the power is turned off
RAM	Random Access Memory
ROM	Read-Only Memory
Cache	Very fast memory, on, or very close to the CPU
Virtual Memory	A section of the HDD which can be used as RAM for very memory intensive processes
Flash Memory	A type of dynamic (changeable) ROM
Boot Process	The instructions needed to start the computer and to initialize the operating system.
POST	Power On Startup Test A series of checks done on the hardware of the computer to ensure the machine can run.

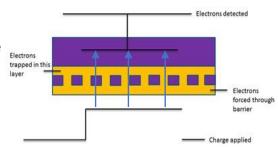
PRIMARY MEMORY					
TYPE	VOLATILE?	DYNAMIC?	RELATIVE SPEED		
Cache	YES	YES	Very Fast		
RAM	YES	YES	Fast		
ROM	NO	NO	Slow		
Flash	NO	YES	Slow		
Virtual	YES	YES	Very Slow		

PRIMARY STORAGE - MEMORY

RAM is *volatile* memory, which stores data in a single transistor and capacitor. This means it needs a constantly recycled charge to hold its data. If the power is turned off, it cannot refresh the data and it is lost. This is known as *DYNAMIC* memory. The computer uses RAM to store the current program or data being used.

ROM is non-volatile. The data is hardcoded onto the chip by the manufacturer, and cannot be overwritten by the user. Because it holds its information even when the power is turned off, this makes ROM ideal for storing the instructions needed to get the computer started up – the *BOOT PROCESS*, and *POST*.

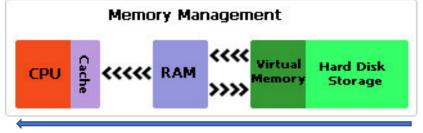
Flash Memory is a new(ish) type of ROM chip which holds its data when there is no power making it non-volatile but that can be rewritten easily by the user. By using a relatively large electric current, electrons can be forced through a barrier and into the storage layer. The pattern of electrons can be read as data without affecting the data.



VIRTUAL MEMORY

To increase the speed and efficiency of RAM, most machines allocate a small portion of the Hard Disk to *VIRTUAL MEMORY*. The contents of the RAM are moved between the slower Virtual Memory and RAM as and when they are needed.

Using / Increasing Virtual Memory does not improve the speed of the computer, but rather using Virtual Memory increases the threshold at which a computer locks, by increasing the usable memory, and preventing deadlock due to filling the available primary memory.



Transfer Speed Increases / Capacity decreases

Computing GCSE – 1.3 J277/01 – Storage

KEY VOCABULARY Primary storage is RAM. Secondary Secondary storage refers to long term, non-volatile Storage data storage. Memory which can retain its data when Non-volatile the power is turned off Data is stored by altering the magnetic Magnetic charge (+ or -) to represent binary information A reflective layer or dye is marked to either reflect or not reflect a laser beam. Optical The computer reads the reflections as binary data Also known as *Flash Memory*, the data is stored by forcing (or flashing) electrons Solid State through a barrier into a storage layer. Here it is read as binary information

All basic computing functions are done using Primary Storage – but this is either *volatile RAM* or *static ROM*. To allow storage of a user's information once the power is turned off, *non-volatile*, *secondary storage* is required.

SECONDARY STORAGE					
TYPE	CAPACITY	COST	SPEED	Pros	Cons
Magnetic	Very High	Low	Fast	Cheap and readily available. Can have very high storage capacity and is reliable	Slow read and write speeds. Moving parts make it susceptible to damage if moved. Data can be wiped if placed near a magnet
Optical	Low	Very Low	Slow	Cheap. Can be either Read or Read/Write.	Requires an optical drive to be read. Data corruption occurs over time (10+ yrs)
Flash / Solid State	Low	High	Very Fast	Much faster than magnetic drives. No moving parts, so hard to damage by movement. Silent.	Expensive and relatively low capacity. Has limited usable life – about 100,000 rewrites.

EXAMPLE FILE SIZES		
1 page text	100kb	
1 photo	6mb	
3 min MP3	6mb	
3 min audio track (CD)	50mb	
DVD film	4gb	
HD film	8-15gb	
Blu-Ray film	20-25gb	
4k film	100gb +	

SECONDARY STORAGE SPECS				
TYPE	CAPACITY	SPEED		
Magnetic HDD	Terabytes	50-120 MB/s		
CD	700 mb	0.146 MB/s		
DVD	4.7 gb	1.32 MB/s		
Blu-Ray	128 gb	72 MB/s		
SD Cards	4-32 gb	50-120 MB/s		
USB Drive	Up to 1 tb	45-90 MB/s		
Solid State Drive (SSD)	Up to 4 tb but very expensive	200-550 MB/s		

CONSIDERATIONS WHEN SELECTING SECONDARY STORAGE			
Capacity	How much data will it need to hold?		
Speed How quickly must the data be written / read?			
Portability	Does the storage device need to be transported? If yes, then size, shape and weight are important. Will it require other devices to be used (eg. An optical reader).		
Durability	How <i>robust</i> is the device? Can it be moved without fear of damage? Will it be used in a difficult environment? Does it need to be single use or rewritable?		
Reliability	Does it need to be used over and over again without failing, or will it receive minimal reuse? Will it need to store the information for long periods of time?		
Cost	Needs to be compared with the above and considered.		

Computing GCSE – 1.4a

J277/01 – Wired and Wireless Networks

	1/E////2018/19/1	
	KEY VOCABULARY	
Stand Alone	A single machine, not connected to another	
Network	A collection of machines which can communicate with one another	
Transparent	The end-user has no need to know the specifics of a network's infrastructure	
Node	A device on a network (PC or other device)	
Link	The connections between nodes	
LAN	Local Area Network (Single location)	
WAN	Wide Area Network (Multiple connected locations)	
VPN	Virtual Private Network	
UTP	Unshielded Twisted Pair – a type of cable	
Client	The user machines on a network	
Server	The central 'controller' machine on a network, including main data storage	
P2P	Peer-2-Peer. A network without a server.	
WAP	Wireless Access Point	
NIC	Network Interface Controller	
Router	Controls the sending of data around a network	
Hub	A central connection for a small network, which broadcasts all data to all clients	
Switch	A smart hub for larger networks which only sends the data to the intended client	
Internet	A worldwide collection of networks	
WAP	Wireless Access Point	

WHY NETWORK?


There are many reasons to create networks of computers, and increasingly few reasons not to.

Positives

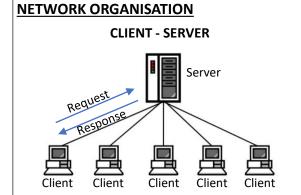
- Communication between users
- Sharing of files
- Sharing of peripheral devices
- Monitoring user activity
- Access control or other security features
- · Centralised administration of machines
- Multiple work stations available for users
- Possible to distribute workload for large tasks

Negatives

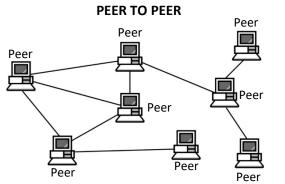
- Higher cost than single machines
- Requires additional hardware
- Requires administration
- Open to attacks
- Client-Server systems are vulnerable to server failure



All clients need an NIC to connect to a ROUTER. This could be a wireless adapter or a network card. The Router in this simple connection can host multiple clients, but more advanced hardware is needed for bigger networks



A single high-spec machine is designated the server, which includes the main file storage. Each client then *requests* data from the server which *responds* and fulfills the request.



A distributed system where each node is equal. Every computer can serve and request data from all others. The system is easy to set up, but slow and difficult to administer.

Computing GCSE - 1.4b

J277/01 – The Internet

	KEY VOCABULARY
WAN	Wide Area Network
VPN	Virtual Private Network
Client	The user machines on a network
Server	The central 'controller' machine on a network, including main data storage
Internet	A worldwide network of networks
DNS	Domain Name Server
Hosting	Storing a file on a web-server for access via the internet
Cloud	A service which is stored remotely
TCP/IP	Transmission Control Protocol / Internet Protocol. These are the standards that allows network nodes to communicate with one another on the internet
WWW	World Wide Web - Pages of content
email	Electronic mail, sent through the internet
URL	Unique Resource Location

Virtual Private Networks

VPNs are small collections of devices that act as though physically connected in a LAN, but are actually widely distributed and use a the internet as their network connections.

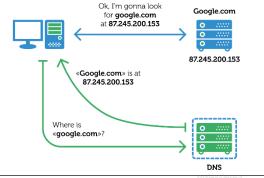
VPNs allow users to store data in a small, private area of the internet, so they can get to it at any time, using an internet connected device.

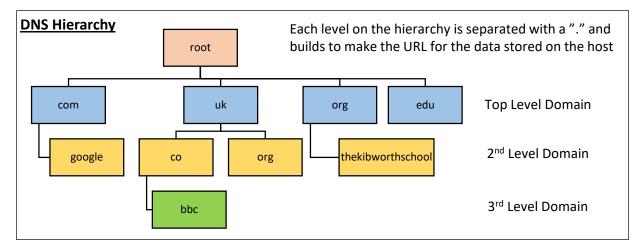
The benefits are low cost and widely available data, but users must ensure that the data is protected as, without security, their data is available to anyone connected to the internet!

How DNS works

All webpage has an **IP Address** which is a unique reference to find that page. But 87.245.200.153 isn't as easy for users to remember as google.com

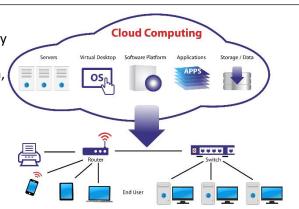
When the user types google.com into a web browser's address bar, the client sends a request to the DNS for the current location of google.com. The DNS returns the request, telling the browser to go to 87.245.200.153. The browser now connects to the google server, at the IP address given, and looks for the index.html file to start displaying the webpage.





The Cloud

As our devices are all connected to the internet, they start to become client nodes in a web connected "cloud" network. It's called cloud because your data, services and applications are available everywhere without wires. It's just 'there' – like a cloud. PCs like the Google Chromebook utilise the cloud to provide very cheap, very fast hardware, which just connects you to the internet. All the storage, applications and communication is done by services hosted on google's servers.



Computing GCSE – 1.5a

J277/01 – Network Topology

	Topology means "how a network is laid out and the connections between computers"				
NAME	DIAGRAM	DESCRIPTION	ADVANTAGES	DISADVANTAGES	
Ring	Computer Flow of message Computer	Each node is connected to 2 others, and packets tend to travel in 1 direction.	All data flow in 1 direction – greatly reduced chance of collisions. No need for network server High speed Additional nodes can be added without affecting performance	All data passes through every workstation on route If 1 node shuts down, then network collapses Hardware is more expensive than switches / NICs	
Star		Each node connects to a hub or switch. A central machine acts as server whilst the outer nodes are clients .	Centralised management through the server Easy to add more machines to the network If 1 machine fails, the others are unaffected	Potentially higher set up costs, especially in server and switch set ups. Central server determines the speed of the network and the number of possible nodes If the server fails then the network fails	
Mesh	Partial-Mesh Topology Full-Mesh Topology	Every nodes is interconnected with every other, allowing for distributed transmission. Mesh topology can be FULL MESH (where every possible connection is made) or PARTIAL MESH (at least 2 computers are connected with multiple links)	Multiple devices can transmit data at once, therefore can handle large amounts of data A failure of 1 device does not affect the rest of the network Adding devices does not impact on data transmission between existing devices	Cost is higher due to increased hardware requirements Building and maintaining a mesh network is costly and time consuming The chance of redundant connections is very high, which increases the cost, and makes the network cost inefficient	
Bus	TREMINATOR BACK BONE CABLE NODE BUS TOPOLOGY	Bus or Line topology is a network where all nodes are connected to a single cable (backbone).	Works well with small networks Easiest option for connecting nodes with shared peripherals Least costly in terms of hardware and cabling	Difficult to fault test because who network crashes when there are errors Additional devices slow down the network	

Computing GCSE – 1.5b

J277/01 - Network Protocols

KEY VOCABULARY				
Protocol	The rules and standards that are agreed in order to make it possible for different devices to talk to one another			
IP Address		Each node on a network is given a unique 32 bit address (4x8bits) for example 192.168.0.1 There are 4 billion possible combinations.		
DHCP	Dynamic Host Configuration Procontrol the allocation of IP addre	otocol – this protocol allows the network server to esses		
MAC Address	Media Access Control Unique addresses hard-coded into the network interface controller. Gives the manufacturer, NIC type and unique identifying number. 48 bits displayed as Hex (eg 01-23-45-67-89-ab-cd-ef)			
TCP/IP	Transmission Control Protocol / Internet Protocol	A set of protocols that governs the transfer of data over a network		
НТТР	Hyper Text Transfer Protocol	Standards for writing webpages to display content for display		
HTTPS	Hyper Text Transfer Protocol Secure	Client-server protocol for requesting (client) and delivering (server) resources, such as HTML, securely		
FTP	File Transfer Protocol	Used to directly send files from one node to another over the internet. Commonly used for uploading files to webservers		
POP	Post Office Protocol	Used by email clients to download email from the remote email server and save it onto the users computer. More or less redundant now, and has been replaced by IMAP		
IMAP	Internet Message Access Protocol	An alternative to POP, allowing more control such as the complete control of remote mailboxes		
SMTP	Simple Mail Transfer Protocol	An old standard for transmission of email. SMTP can only be used to <i>push</i> mail to client machines, whilst both POP and IMAP ae used by clients to <i>retrieve</i> mail.		

ENCRYPTION

Encryption is taking a message and changing the letters in such a way that it is not readable. The correct recipient knows how to unscramble the message and can read the text.

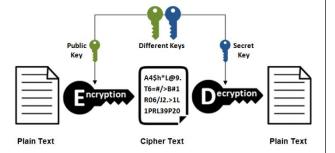
Modern encryption is 128bit and secure against brute force attacks

PUBLIC KEY ENCRYPTION

Public Key Encryption is a method of securely sending data over the internet. The recipient's computer uses an algorithm to produce 2 linked keys: a public key and a private key.

- 1. Alice (the sender) requests Bob's (the recipient) public key. This is shared.
- 2. Alice uses Bob's public key to *encrypt* the message she wishes to send
- 3. The encrypted document is sent over the internet it is secure.
- 4. When Bob receives the encrypted document he combines his public key with the secret private key. This allows the message to be decrypted and turned back into plain text

Asymmetric Encryption



Computing GCSE – 1.5c

J277/01 - Network Layering

KEY VOCABULARY	
Protocol	The rules and standards that are agreed in order to make it possible for different devices to talk to one another
Layering	Rules organised into a distinct order in which they need to be applied
Interoperability	The ability for different systems and software to communicate, exchange data and use the information exchanged
Encapsulation	Enclosing data inside another data structure to form a single component
De-encapsulation	Removing data from inside and encapsulated item.

WHY LAYER?

Layering allows problems to be broken down into small chunks, and then smaller solutions created to specific parts of the problem. These small parts interact in an agreed manner, allowing the solution to be built by different teams or companies.

Layering is not unique to computing. In the car industry, a Ford engine might be used with a Jaguar gearbox in a Mazda car. By separating these 'layers', but agreeing on the interface between the layers, each company is free to develop their layer as they see fit, without affecting the other layers. It is also possible to swap one layer out, and replace it with another one – such as swapping an engine for a more powerful one.

This *interoperability* is important as it allows data (in computing) to be passed from one layer to the next.

TCP/IP Protocol Layers

LAYER 1: Application

This layer ensures data is produced in a form that is acceptable to the application that will use it, such as web-browsers or email clients. This is where IMAP or HTML protocols would be used.



LAYER 2: Transport

This layer establishes the connection across the network. The transmitting device agrees with the receiving device the speed or data transfer, the size and number of packets and any error checking to be used. This layer uses TCP protocols

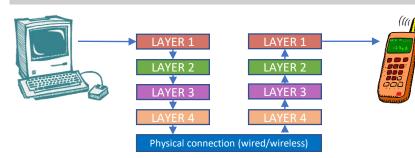


This layer is concerned with transmitting the data across different networks. It identifies the destination and establishes the path the data will take between nodes. It uses IP protocols



LAYER 4: Network

This layer deals with the physical transmitting of the data. It converts the data into binary electronic signal that can be understood by the network hardware. It uses protocols such as Ethernet or 802.11 (wireless) so the signal is hardware independent and can use any available compliant physical medium, such as UTP or fibre optic wire.



Data transfer occurs by breaking the file into small packets, adding each layer to the packet in order at the sending device, then decoding in reverse order at the receiving device before rebuilding the file.

<u>Packet switching</u> is the process that modern networks use to send large data between devices. The data is split into small *packets* and numbered. The packets can travel by any route to the destination where the receiving machine reassembles them into the correct order.

Computing GCSF - 1 6a

Computing GCSE — 1.6a J277/01 – System Security		
KEY V	OCABULARY - VULNERABILITIES	
Hacking	Attempting to bypass a system's security features to gain unauthorised access to a computer	
Malware	Malware is malicious software, loaded onto a computer with the intention to cause damage or to steal information. Viruses are a type of malware	
Phishing	Phishing is a common way to try to steal information like passwords. Emails are sent, requesting the user logs into a website, but the site is a fake, and the users details are logged	
Social engineering	People are the weakest point of any system. If a hacker can convince a user to give over their data, this is the easiest way into a secure system	
Brute force attack	Using and algorithm to try every possible combination of characters to 'guess' the users password.	
Data interception	Data interception, or <i>Man in the Middle attacks</i> are hacks that use 'packet sniffer' software to look at every piece of data being transmitted in the local area to find ones that meet the hacker's criteria. Often done by creating 'fake' wireless networks to record users details	
SQL injection	Using SQL statements to trick a database management system (DBMS) into providing large amounts of data to the hacker	
Denial of Service Attack	Hackers flood a network with huge amounts of fake data and requests in an attempt to overload the system so that it crashes	

Ransomware

Rootkit

		KEY VOCABULARY - PROTECTIONS
	Penetration Testing	Employing a <i>white hat hacker</i> to try to break into a system to test how good the security is. Any problems in the security can then be fixed before they become vulnerable to real attack
Network forensics Network procedures that capture, record and analyse all network events to discover the source of security attacks		Network procedures that capture, record and analyse all network events to discover the source of security attacks
	Network Policies	Rules which govern how a network may be used – see over page
		Software which analyses files, network traffic and incoming data to look

and incoming data to look for known malware such as viruses or worms. An infected file is Anti-malware guarantined, and either cleaned or securely deleted to prevent further software infection. Needs updating very regularly to ensure that the newest malware is being checked for A firewall protects a system by checking all incoming and outgoing Firewall network traffic is legitimate Limiting the access of a user by their requirements to carry out their job.

admins do not give themselves full rights to prevent accidents, and will User level access instead have a super-user account that will be used only for special high level jobs. Encoding all data with a secure private, asymmetric key system, so that encryption if data is stolen, it cannot be read or used. TYPES OF MALWARE

An admin will have more rights than a student, for example. Often even

ery piece of data being al area to find ones that teria. Often done by as networks to record	Virus	A program designed to infect a computer, then copy itself. Requires human 'help' to spread; usually through infected software being installed or spread through unsecure removable media such as usb-drives
	Worm	A self-replicating program, which can run itself allowing it to spread very quickly
ts to trick a database (DBMS) into providing a to the hacker	Trojan Horse	A program which disguises itself as legitimate software, and appears to perform one task, but is actually performing another
	Danaamuuara	Ransomware secretly encodes a users data and files, then offers to un-encode

the files if a large amount of money is paid to the hacker

A rootkit allows a hacker to gain full, and often repeated, control of a computer,

including the host operating system, which helps the hacker avoid detection

Computing GCSE – 1.6b

J277/01 – System Security – Network Policy

	COMMON AREAS OF NETWORK POLICY
Acceptable Use	Governs the general use of the computer system and equipment by employees. Usually limited to that which is required to carry out only the tasks that a user is employed to undertake
Passwords	Rules to ensure that passwords are strong enough to prevent guessing or brute force attack - often requiring the use of upper and lower case letters, numbers and special characters. Also usually a minimum length is required. Passwords usually have to be changed on a regular basis
Email	Governs what may and may not be sent by email
Web Access	The configuration of web browsers may limit the types and categories of website that can be accessed
Mobile Use	What devices are and are not allowed to be used
Remote Access	Govern what can be accessed from outside the system, and what can only be accessed onsite
Wireless	Govern how wireless access points (WAPs) are secured, who has access, and under what circumstances
Software	Governs who can install software, and which users are able to use that software. May have different levels of access once inside the software
Server	Rules about what services are provided by the institution and who may access data stored centrally and for what purposes
Back Up	Back up policy determines how frequently back ups are undertaken, and what type of back up (full, incremental, differential). It will also state where the back up media must be stored and for how long. Often a full weekly back up is required to be stored in a fire proof box in an offsite location
Incident Response Plan	Details what to do if something goes wrong, or if an attack is discovered.



Even modest desktop computers can undertake billions of cycles a second these days. Therefore, without any security features, such as limited password attempts, or asking for only selected characters from a password, a home PC could brute force crack commonly used passwords in very, very short periods of time!

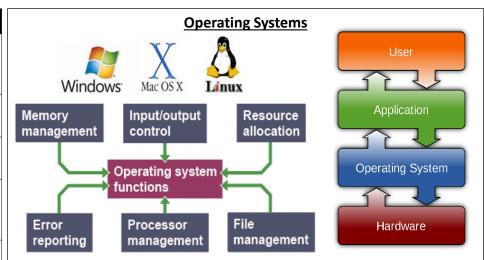
PEOPLE ARE ALWAYS THE WEAKEST PART OF A COMPUTER SYSTEM!

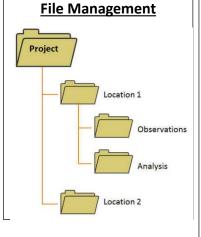


Computing GCSE – 1.7a

J277/01 – Operating Systems

KEY VOCABULARY			
Operating systems (OS)	Collections of programs that tell the computer hardware what to do.		
User interface	The means of communication between the user and the computer. These are typically either <i>command line</i> or <i>GUI</i> .		
Command Line	The most simple form of user interface where users type commands into a prompt		
Graphic User Interface (GUI)	Most modern computers have a GUI, which uses icons to represent the programs and files. The user runs the programs through a touch-screen or mouse-controlled pointer		
Voice Command	Increasingly users are able to speak commands to devices such as Google Home and Amazon's Alexa		
Memory management	The OS controls available memory, moving programs to and from secondary storage to RAM		
Multitasking	Often users have more than 1 program running at once. In reality, each CPU core can only carryout 1 task at a time, but the OS alternates between the programs to make it appear that multiple tasks are running simultaneously		
Peripheral management	Computers must communicate with a range of external devices such as printers, monitors and scanners (peripherals). The OS uses <i>drivers</i> to correctly pass data to the device and ensure correct function.		
Drivers	A driver is a piece of software which provides communication between the CPU and a peripherals device		
User management	Multiple users can have accounts on the same computer, each with their own files, settings and applications, protected with passwords. The OS will ensure that only users who are granted permissions can use files or programs belonging to other users.		
File management	Computers store files and data in hierarchical folder systems. This is efficient and allows for quick navigation		









Apple Graphical Interface

Computing GCSE – 1.7b

J277/01 – Systems Software

KEY VOCABULARY		
Utility Software	Utility software supports the OS by performing a limited and specific task. They are used to manage specific actions of the system, or undertake maintenance operations.	
Encryption software	In order to keep data secure, especially against outside threats, data must be encrypted. Encryption software uses complex algorithms to encode data so it cannot be read without the private access keys.	
Disk Defragmentation	Over time, through multiple updates and saves, files will become split up and distributed over the platters. It takes longer for the files to be accessed, slowing the machine down. Defragmentation reorganises the files' parts to bring them together. See fig 1.	
Data Compressions	Allows files to be made smaller by removal of empty space or through compression algorithms (lossy or lossless) – see KO2.6b	
Back Up	In case of hardware failure or other computer problems, data should be copied to external media so that it can be restored if lost or damaged.	
Antivirus	Continually scans the system to find, quarantine, and clean any file infected with viruses.	
Anti-malware	Continually scans to identify any malicious software from being introduced to the system.	

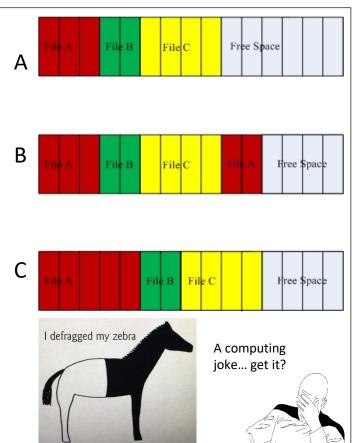
TYPES OF BACK UP			
	Description	Positives	Negatives
Full	All files and folders are backed up every time	Only requires last back up to restore; quickest to restore	Requires the most space on back up drive; slowest to back up
Incremental Only new files or files that have been changed since the last back up are copied		Faster to back up; requires less space; does not store duplicate files	Slowest to restore; needs at least one full back up to start

DISK DEFRAGMENTATION:

Over time, as new files get added, old ones deleted and files increase through use, the parts of files get separated around the HDD. (A to B) This separation causes computer slow-down.

In order to improve performance, disk defrag applications shuffle file parts back into order, and moves all free space to the end of the drive.(C)

This improves data access times and overall system performance.



Computing GCSE – 1.8		
J277 /01 – Ethic	al, Legal, Cultural & Environmental	
	KEY VOCABULARY	
Ethical	Relates to <i>right and wrong</i> but in a moral sense than a legal issue. For example, there is nothing to stop you legally from using Facebook to stalk an ex-partner, but whether it is <i>right</i> to do so, is an ethical issue	
Legal	There are certain laws set by government that control how computers can be used – see box	
Cultural	These issues relate to society and how technology can affect religious, or social ideas. If people spend all their time on their phones rather than talking face to face, this is a cultural issue	
Environmental	How computing impacts on the global and local environments. This might be waste production, or mining to gather resources needed to make phones, or using renewable energy to charge phones, or recycling projects. Companies want to be seen to be 'green'.	
Privacy	Privacy is a very important issue. A persons right to privacy is very important and there are strong law, alongside ethical guidance that govern how companies can use our data	
Stakeholder	Anyone that is impacted on, in any way, by a technology. They have a vested interest	
Open source	Software that is created and shared with the source-code able to be seen. Users are free to make alterations to the source-code to meet their own needs, or to improve the system for everyone	
Proprietary	Software that is created but the source code is locked. This is often sold and the company wants to protect its intellectual copyright	
Legislation	Laws that relate to a certain area	

	COMPUTING LEGISLATION
The Data Protection Act (1998)	Sets out how data users who store data about individuals must use that data. It is a set of 8 principles which say how personal data must be collected, used and destroyed. See back of shee
Computer Misuse Act (1990)	Introduced to deal with the increase in computer hacking in the late 1980s when home PCs started to become popular. It aims to protect computer users against willful attacks and theft of information. The Act makes it illegal to: • gain unauthorized access to another person's data •with the intention of breaking the law further •to delete, alter or sabotage by introducing viruses
Copyright and Design Patents Act (1988)	Provides the creators of intellectual property (ideas = IP) with proof of ownership, and the exclusive rights to use that idea, and distribute their work. It makes it illegal to copy, modify or distribute IP without permission
Freedom of Information Act (2000)	FOI requires public organisations to publish certain data so the public can access it. It also give individuals the right to request to see all data from over 100,000 public bodies. The act covers all electronic information, such as word docs, emails, digital records. Organisations can withhold certain information if releasing it would affect national security
Creative Commons Licensing	Creative Commons Licensing (CC) is a way that copyright holders can grant certain privileges to publicly use, share, adapt, alter and redistribute IP without written permission.

Proprietary software is not freely Open source software is freely available available. The compiled code is secured so others can use it. Users can access and user must use the software as and modify the source-code and create provided. Any attempt to modify, copy or their own versions. redistribute the software is a breach of Copyright. **EXAMPLES**: **EXAMPLES**: Linux, Firefox, Android OS Microsoft Office, Adobe Photoshop, OSX

Data Protection Act (1998)

What are the eight principles of it?

- 1. Data must be kept secure;
- 2. Data stored must be relevant;
- 3. Data stored must be kept no longer than necessary;
- 4. Data stored must be kept accurate and up-to-date;
- Data must be obtained and processed lawfully;
- 6. Data must be processed within the data subject rights;
- 7. Data must be obtained and specified for lawful purposes;
- 8. Data must not be transferred to countries without adequate data protection laws.

TYPES OF HACKER



Black Hat – The Bad Guys. They break into systems to cause chaos and steal data for their own benefits

White Hat – Penetration Testing professionals. Often employed by companies to test systems and provide feedback on security

Grey Hat – Not trying to cause damage, but aren't trying to help either. **Red Hat** – Scary people – stop Black Hat hackers by revenge hacking and destroying the hacker's system

Green Hat – n00bz trying to learn hacking. Often just download scripts from the internet and run them without understanding the code. Often exploited by Black Hat hackers to do stupid things

creative commons







Others can copy, distribute, display, perform and remix your work if they credit your name as requested by you





No Derivative Works

Others can only copy, distribute, display or perform verbatim copies of your work





Share Alike

Others can distribute your work only under a license identical to the one you have chosen for your work







Non-Commercia

Others can copy, distribute, display, perform or remix your work but for non-commercial purposes only.

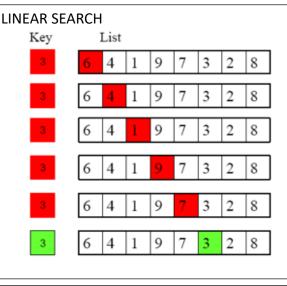
Computing GCSE – 2.1a


J277/02 – Algorithms: Searching and Sorting

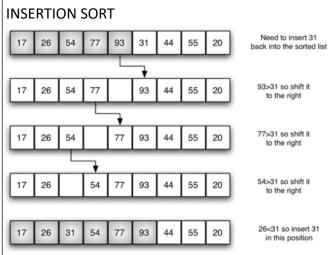
J277/02 – Algorithms: Searching and Sorting		
	KEY VOCABULARY	
Algorithm	An abstracted program which completes a given task, whatever the data provided	
Search	Searching is looking through data, making comparisons with a search term, until the algorithm either finds the data, or identifies that it is not present.	
Sort	Putting given sets of data into specified order – usually ascending (alphabetical) or descending (reverse alphabetical)	
Linear Search	A type of search where the computer checks every variable, in order, until it finds the search term. Potentially very slow.	
Binary Search	A search type based on repeatedly halving the searchable data, until the search term is found	
Bubble Sort	A method of sorting data which looks at pairs of variable, and swaps them around if out of order. This continues until there are no more swaps to be made	
Merge Sort	Splits the data into increasingly small segments, until single data points are reached, then reassembles the data structure one item at a time.	
Insertion Sort	Checks through the data until finding the first incorrectly places item. The algorithm then checks all the previous	

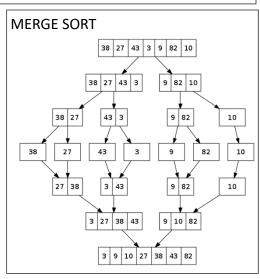
places to see where the data fits,

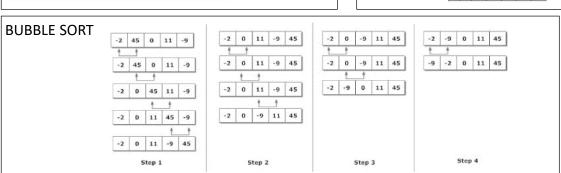
before inserting it into this slot.











Computing GCSE – 2.1b

J277/02 – Algorithms: Pseudo Code & Flow Charts

	KEY VOCABULARY
Algorithm	An abstracted program which completes a given task, whatever the data provided
Abstraction	Abstraction is moving a problem out of the specific in order to create a general solution that would work in similar scenarios. Ignoring the gritty details to focus on the problem
Decomposition	Breaking a problem down into smaller, computational solvable chunks
Pseudo Code	A structured way of planning code, which is 'computational' in style (uses Boolean logic, variables, comparisons and arithmetic for example) but is not tied to a strict high-level language's syntax
Flow Diagram	A diagram, made using specific shaped boxes, that mocks up the flow of a program through various stages, processes and decisions.
Program Control	Using Boolean logic to guide the computer through a program based on decisions
Comparison Operators	The symbols used to look at a variable or piece of data in relation to is similarity to another piece of data or variable
Arithmetic Operators	The symbols used to show the mathematics to be carried out on a piece of data

Flow charts

Flow charts like pseudocode are informal but the most common flow chart shapes are:

 Line	An arrow represents control passing between the connected shapes.
Process	This shape represents something being performed or done.
Sub Routine	This shape represents a subroutine call that will relate to a separate, non-linked flow chart
Input/Output	This shape represents the input or output of something into or out of the flow chart.
Decision	This shape represents a decision (Yes/No or True/False) that results in two lines representing the different possible outcomes.
Terminal	This shape represents the "Start" and "End" of the process.

Comparison operators

==	Equal to
! =	Not equal to
<	Less than
<=	Less than or equal to
>	Greater than
>=	Greater than or equal to

Arithmetic operators

Addition e.g. x=6+5 gives 11
Subtraction e.g. x=6-5 gives 1
Multiplication e.g. x=12*2 gives 24
Division e.g. x=12/2 gives 6
Modulus e.g. 12MOD5 gives 2
Quotient e.g. 17DIV5 gives 3
Exponentiation e.g. 3 ^ 4 gives 81

Computing GCSE — Python J277/02 — Programming Techniques

	KEY VOCABULARY		
Variable	A piece of stored data, used in a computer program, which can be changed or altered by the program		
Constant	A piece of stored data which cannot be changed by the program or user		
Operator	An operator is a mathematical symbol, used to work with data in a program		
Input	Data, entered into a program, by the user		
Output	The returned result of an algorithm		
Algorithm	A set of instructions to carry out a process or problem- solving operation, especially by a computer		
program control	Selection of code to be executed, based on the results of prior operations in a program, or user input		
Loop	A piece of repeating code		
Iteration	A type of LOOP which repeats a series of steps with a finite number of variable changes		
Sentinel	A type of LOOP that watches a variable for a logical (T to F, or F to T) and repeats until that change occurs		
Conditional	A method of controlling the information flow through branching steps – the code checks if something is True, then carries out one set of instructions if it is, and a different set of instructions if it is False.		
Sequence	A series of coded instructions for a computer to follow, step by step		
String	A character, or characters, stored as a list, within " ".		
Integer	A whole numbers, stored as its value		
Real	A decimal number, stored as its value		
Boolean	True or False. Stored as 1 or 0.		

KEY VOCABULARY						
Assigning a value to a variable						
Cast	ing a var	iable as a	and integ	er, Bool, F	Float or S	tring
Lists	s' of data	, stored ir	an inde	kable tabl	e format	
1 D ARRAY: C O D I N G E E K Single row of elements Single row of element						
A data structure which has more than 1 'row' of data 2D arrays use 2 indexes to identify data IMPORTANT!!! 2D arrays use the Y axis first in the co-ordinates, the the X axis. This is the opposite way around to most co-ordinates!				hen		
		Column 1	Column 2	Column 3	Column 4	
	Row 1	a[0][0]	a[0][1]	a[0][2]	a[0][3]	
	Row 2	a[1][0]	a[1][1]	a[1][2]	a[1][3]	
	Row 3	a[2][0]	a[2][1]	a[2][2]	a[2][3]	
	Cast 'Lists 1DA A da 2D a IMPO 2D a the >	Assigning a varuation of the X axis. The Co-ordinates!	Assigning a value to a Casting a variable as a 'Lists' of data, stored in 1DARRAY: COUNTY OF THE PROPERTY OF	Assigning a value to a variable Casting a variable as and integer Lists' of data, stored in an index 1DARRAY: COUMD NO D NO B E E E E E E E E E E E E E E E E E E	Assigning a value to a variable Casting a variable as and integer, Bool, F 'Lists' of data, stored in an indexable table 1DARRAY: COOD 1 N G E K K O 1 2 3 4 5 6 7 8 A data structure which has more than 1 in 2D arrays use 2 indexes to identify data IMPORTANT!!! 2D arrays use the Y axis first in the co-or the X axis. This is the opposite way arounce-ordinates! Column Column 3 Row 1 a[0][0] a[0][1] a[0][2] Row 2 a[1][0] a[1][1] a[1][2]	Assigning a value to a variable Casting a variable as and integer, Bool, Float or S 'Lists' of data, stored in an indexable table format 1DARRAY: COOD 1 N G E E K S Single row of experience of the state of the single row of experience of the single r

Computing GCSE – 2.3

J277/02 – Producing Robust Programs

KEY VOCABULARY			
Defensive design	Planning a program from the very beginning to prevent accidental or purposeful misuse		
Input sanitization	Removing erroneous data from a system prior to processing		
Data validation	Ensuring all data is in the correct format prior to processing		
Contingency planning	Having built in checks and outcomes based on what happens when things go wrong		
Anticipating misuse	Building programs which do not allow a user to deliberately break the system		
Authentication	Having different levels of user, and preventing everyday users from being able to significantly change a system		
Maintainability	Building software which is modular to enable sections to be updated and replaced without having to write the whole program again from scratch		
Code comments	Annotating code so that the person maintaining or working with your code in the future is able to understand your thought process		
Indentation	Making code more readable by laying it out in a manner that keeps sections of code separate		
Iterative testing	Step by step testing to ensure that small sections of the code work, before new parts are added and then retested. Important to allow traceback to find what caused any errors		
Terminal testing	Significant testing done once a program is complete under a range of conditions and on multiple hardware – often called <i>Alpha Testing</i>		
Beta Testing	Making a small release of the software to a group of tech-literate enthusiasts to broaden the usage-testing and get lots of feedback prior to full release.		
syntax error	An error in the typing of the code. Missing punctuation, spacing etc		
Test data	Data chosen to test the program. Testers use a specific range of data		

TESTING DATA				
Data Range	The data that will be used to check the code works correctly			
Valid Data	Obvious data which should definitely pass			
Valid Extreme	Unusual data – the highest and lowest data – on the very edge of what should pass			
Invalid Extreme	Data, of correct type, which is on the very edge of what should fail			
Invalid Data	Data, of the correct type, that should definitely fail			
Erroneous Data	Data that is the wrong type and should fail			
Expected Outcome	The data the code should output if it is running correctly			

	ERROR TYPES
Syntax Error	An error in the code – incorrectly typed, missing punctuation etc
Logical Error	An error which, although allows the code to run, produces incorrect outcomes
EOF Error	The <i>End of File</i> has been reached, whilst the computer is waiting for a snippet to be completed.
Type Error	Attempting to use data incorrectly – adding 1 to a string etc
Name Error	Using a variable before its declaration
Indentation Error	Loops or functions are incorrectly indented

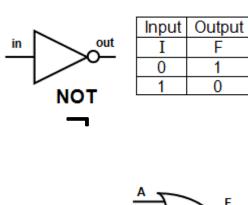
Computing GCSE – 2.4

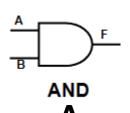
J277/02 - Computational Logic

k	(EY VOCABULARY
Logic	A system designed to perform a specific task according to strict principles.
Logic Gates	The physical switches inside an electronic device which are able to perform the calculations a computer needs to carry out on electronic signals
Truth Table	A tabular representation of the possible inputs and outputs from a given logic gate, or collection of gates
Boolean	Mathematical TRUE or FALSE
Operator	A mathematical symbol in computing
+	Addition [1+2=3]
-	Subtraction [2-1=1]
/	Division [5/2=2.5]
*	Multiplication [2 * 2 = 4]
۸	Exponentiation, raising a number to the power of [3^3 = 3 * 3 * 3 = 27]
MOD	Modulus division. To divide a numbe by another, but only return the remainder [10 MOD 3 = 1]
DIV	Integer Division. To divide a number by another, but only return the number of full sets. [10 DIV 3 = 3]

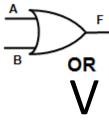
LOGIC GATES

These gates take inputs (usually labelled A, B, C etc, and provide a single output. In this case labelled F, but could be another letter. Each gate is shown with its TRUTH TABLE



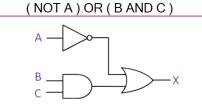


Inputs		Output
Α	В	F
0	0	0
1	0	0
0	1	0
1	1	1



Inputs		Output
Α	В	F
0	0	0
1	0	1
0	1	1
1	1	1

COMBINED GATES – Logic gates can be combined in any order to provide a range of computational possibilities. Inside a CPU, the physical switches are logic gates, and but combining them in different sequences, computers can undertake incredibly complex mathematics with these very simple tools.

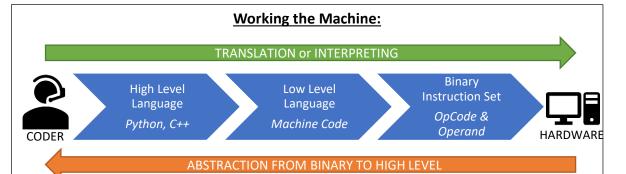


А	В	С	NOT A	B AND C	X = (NOT A) OR (B AND C)
0	0	0	1	0	1
0	0	1	1	0	1
0	1	0	1	0	1
0	1	1	1	1	1
1	0	0	0	0	0
1	0	1	0	0	0
1	1	0	0	0	0
1	1	1	0	1	1

Computing GCSE – 2.5

J277/02 – Translators and Facilities of Languages

	KEY VOCABULARY	
Low Level Language	A programming language which is closer to binary than English	
High Level Language	An abstracted programming language which is closer to English than binary	
Instruction Set	Binary code which tells the computer hardware what to do – OpCode and Operand	
Machine Code	1 to 1 instructions coded in mnemonics (STO, ADD, MOD, DIV etc) which must be converted to binary to run	
Abstraction	Removing a level of detail to allow focus on the problem solving rather than the specifics. Python, and all other High Level languages are abstracted. You do not need to know the machine code to get something to happen	
Translator	A utility to convert High Level Code into binary machine code so it can be executed	
Interpreter	A utility which translates High Level code on a line by line basis and executes the program as it goes in a special test environment	
IDE	Integrated Development Environment	
Text Editor	A place to type code, focused on the content of the file, not the look of the file	
Error Diagnostics	To test a program and provide feedback to the coder so that errors can be fixed	
Run Time Environment	Part of an IDE which allows a piece of code to be tested without installation	



For coders to be able to write code quickly, high-level coding language have been made which allow the coder to use *almost* natural language (like English) to solve problems. These *ABSTRACTED LANGAUGES* must be converted into binary code instructions that the CPU can execute in order to work. This conversion of instructions is done in 1 of 2 ways. They are either *interpreted*, one line at a time, and executed immediately, or they are *translated* by converting the entire code file in one go, then attempting to run the program only once the converter has finished *compiling*. c

Features of an Integrated Development Environment (IDE)		
FEATURE	PURPOSE and BENEFITS	
Text Editor	An IDE's text editor is where the code is typed. It is not concerned with the look of the code, but usability. Additional features of IDE text editors are: line numbers, code colouring by context, automatic indentation, autocomplete, code-folding, overview 'map', multiple cursors	
Error Diagnostics	IDEs will give real-time feedback to the coder to show any obvious errors before compiling. These are often with highlighting or line markers. Additionally, any errors which show up during compiling are flagged with helpful guidance to the coder about the error type and the line number	
Compiler	A utility which attempts to turn the program into a runnable program. This will either be a translator/compiler or an interpreter	
Run-Time Environment	A 'safe sandbox' where code can be tried out without installing it to the computer. Often ring-fenced from the main machine to prevent accidents.	

Computing GCSE – 2.6a

J277/02 – Data Representation 1

	·
	KEY VOCABULARY
Denary	Base 10 number system. Uses digits 0,1,2,3,4,5,6,7,8,9
Binary	Base 2 number system. Uses digits 0 and 1 only.
Hexadecimal (Hex)	Base 16 number system. Uses characters 0-9 and A,B,C,D,E and F
BIT	Contraction of BINARY DIGIT – a single value of 0 or 1
Binary Code	Representation of values using multiple bits
Character Set	A list of unique values, stored in binary, which represent the letters, numbers and symbols a computer can show/use.
ASCII	American Standard Code for Information Interchange. A character set which uses 7 bits to store 128 (27) characters
Extended ASCII	A character set which uses 8 bits to store 256 (28) characters
UNICODE	A characters set which uses 16 bits to store 65,535 characters (2 ¹⁶)
INTEGER	A whole number (value written to 0 decimal places)
FLOAT	A decimal value
Conversion	Moving a value from one data type/representation to another, for example Binary to Hex
Exponent	Mathematical term which tells you how many time to multiply a BASE by itself.

REMEMBER MAXIMUM VALUES!

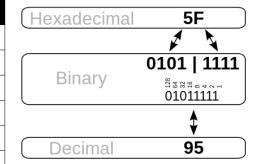
Max value which can be represented with 8 bits (1 byte) = 255 Total number of available values = 256 (255 + 0)

UNITS OF DATA IN COMPUTER SYSTEMS			
UNIT	VALUE	SIZE	
bit (b)	0 or 1	1/8 of a byte	
nibble	4 bits	½ a byte (a nibble get it?!)	
byte (B)	8 bits	1 byte	
kilobyte (kB)	1000¹ bytes	1,000 bytes	
megabyte (mB)	1000 ² bytes	1,000,000 bytes	
gigabyte (gB)	1000 ³ bytes	1,000,000,000 bytes	
terabyte (tB)	1000 ⁴ bytes	1,000,000,000,000 bytes	
petabyte (pB)	1000 ⁵ bytes	1,000,000,000,000,000 bytes	

BINARY PLACE VALUES								
BASE Exponent	27	2 ⁶	2 ⁵	24	2 ³	2 ²	2 ¹	20
PLACE VALUE	128	64	32	16	8	4	2	1

CONVERTING DENARY TO BINARY TO HEX

HEXADI	HEXADECIMAL		
DENARY	HEX		
0-9	0-9		
10	Α		
11	В		
12	С		
13	D		
14	Е		
15	F		



There are two methods for converting a HEX value to Denary

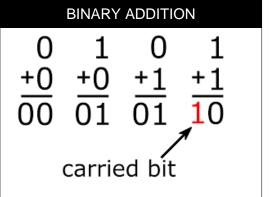
OR: 5F = (5x16) + F5F = 80 + 15

5F = 95

Computing GCSE – 2.6b

J277/02 – Data Representation 2

	KEY VOCABULARY	
Overflow Error	Where the denary value cannot be represented with the given number of bits.	
Binary Shift	The method for multiplying and dividing numbers in binary. Is not necessarily mathematically correct	
Most Significant Bit	The left-most bit in a binary number – it has the highest value	
Least Significant Bit	The right-most bit in a binary number – it has the lowest possible value = 0 or 1	
Check Digits	Bits used to ensure that the value sent digitally is not corrupted on transfer	
Lossy Compression	Data is removed from the file to make it smaller. This data is lost and cannot be regained. Suitable where the loss of data is likely not to be noticed. Eg images	
Lossless Compression	No data is lost, but rather rearranged to ensure a perfect version of the data can be returned. Used where exact reproduction is vital. Eg text documents	
JPEG / JPG	Joint Photographic Experts Group Compression for images – lossy	
GIF	Graphics Interchange Format Lossless bitmapped image format for limited colours.	
PDF	Printable Document Format Open standard for reproducing text and graphic documents without editing permissions – lossless	
MPEG	Moving Pictures Expert Group Audio-Visual encoding for video Lossy	
MP3	Moving Pictures Expert Group Audio Layer 3 Digital music files. Lossy compression, but very good and generally only removes sounds that are beyond human hearing range	



When adding 2 large binary numbers, if there is not enough bits to take the carried bit then this results in an OVERFLOW ERROR

1 1 0 0 1 1 0 1 + 0 1 0 1 1 1 1 0 1 0 0 1 0 1 0 1 1

This value is not counted, it is *overflow*.

In 8 bits, this sum reads : 203 + 94 = 43!

BINARY SHIFT			
Multiplication	Binary shift to the LEFT		
Division	Binary shift to the RIGHT		

By *moving the bits* to either the left of the right, we can double (x2) or halve (%2) the value with each movement.

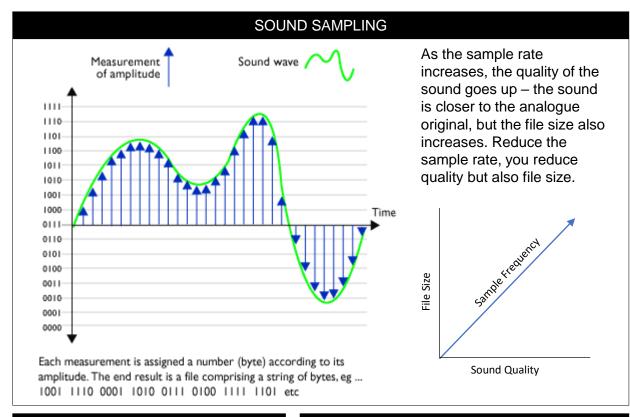
A 1 place RIGHT SHIFT (divide by 2)

The bits which are moved outside of the available value places are **LOST**. They cannot be returned by reversing the shift. The same is true at the highest place value

A single LEFT SHIFT (multiply by 2) would result in an overflow error (when represented with 4 bits.)

Computing GCSE – 2.6c J277/02 – Data Representation 3

	KEY VOCABULARY
Pixel	Smallest element of an image – the dots that make up an image on a screen
Bitmap	An image where every pixel is 'mapped' in binary to show it's colour, transparency (Alpha) and brightness (Gamma) Increasing size will lower the quality
Vector	An image where the lines are stored as mathematical shapes, so the size can be increased without impacting quality
RGB	Red Green Blue – the order of colour data in a pixel
Colour Depth (bit depth)	The number of bits used to represent each pixel. Shown in bits per pixel (bpp)
Resolution	The number of pixels used per unit eg pixels per inch (ppi)
Metadata	Data about the data – in relation to images, it is the data that allows the computer to recreate the image from it's binary form.
Analogue	Continuous changing values – no "smallest interval"
Bit Depth	The number of bits used to store the sound
Bit Rate	The number of bits used to store 1 second of sound
Sample Rate	The number of times the sound is sampled in 1 second; measured in kHz (kilohertz or 1000's per second)



BIT DEPTH = NUMBER OF COLOURS		
Bit depth	Available colours	
1 bit (Monochrome)	$2^1 = 2$	
2 bits	$2^2 = 4$	
3 bits	$2^3 = 8$	
8 bits	28 = 256	
16 bits (High Color)	$2^{16} = 65,536$	
24 bits (True Color)	$2^{24} = 16.7 \text{ million}$	
32 bits (Deep Color)	$2^{32} = 4.3$ billion	

ESTIMATING FILE SIZES IMAGES: width X height X colour depth = size SOUND: No of channels X sample rate X bit depth To get the value into mB, you divide by 1,000,000!